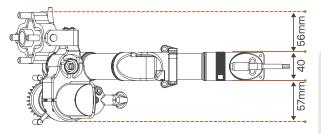
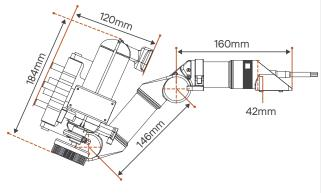
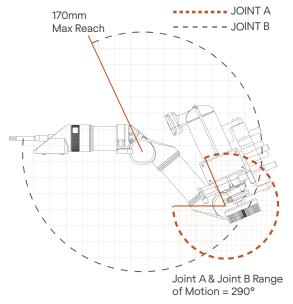
ALPHA PROBE & BRUSH

A dual bend manipulator with probe & brush holder

Pushing boundaries of remote inspection and intervention









The Reach Alpha Probe and Brush is a dualfunction manipulator built to conduct remote inspection and maintenance activities in harsh, subsea environments. Capable of cleaning away sediment and organic build-up on a surface, as well as collecting accurate data determining corrosion levels, the Alpha Probe and Brush unit is reducing risk and cost factors associated with inspection requirements in Oil and Gas industries.

ELECTRICAL

Voltage 18-30V Wattage 35W Max COMS RS232/RS485

ENVIRONMENTAL

Depth 300M

Temp -35°C to 35°C Material AL6061

MECHANICAL

Weight (air) 1200g Weight (water) 795g

A Revolution for Subsea Inspection & Intervention



Responsive Integration Support



Responsive Remote Support



12 Month Warranty



Extended Warranty, Spares Packages & Service Plans Available



1000+ Hours Logged

